

FOR YOUTH DEVELOPMENT®
FOR HEALTHY LIVING
FOR SOCIAL RESPONSIBILITY





# ENSURING BRIGHTER FUTURES

2019-2020 Annual Report YMCA OF CENTRAL OHIO HEAD START

#### **OUR MISSION**

#### We promote:

- positive child and family outcomes to close the achievement gap
- fostering a bright and healthy future for the children, families and communities served by our Head Start program



**Demographics** 

Our Head Start program has the tremendous opportunity to serve many diverse communities. A diverse environment benefits all children, and shared learning activities open pathways for discussion, which ultimately enhance children's

Funded Enrollment

**504** 

**535** 

**Total Families Served** 

Average Monthly

**Enrollment** 99.3% Total Children Served

**565** 

Income Eligible\*

Over Income

Foster Child\*

Homeless\*


Public Assistance\*

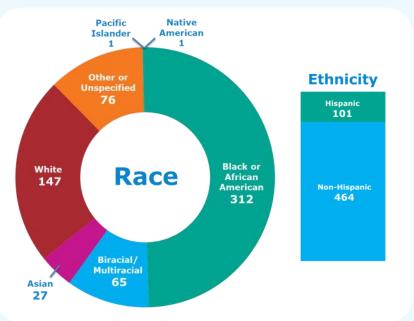
**73% 10%** 

2%

11%

3%





\*Total Eligible Children Served—89.6%

# Education

To help prepare children for kindergarten, parents and teachers worked collaboratively to ensure an individualized approach was used to help children grow physically, socially, intellectually and emotionally.

School Readiness goals were developed to ensure meaningful learning opportunities were provided based on the skills needed to be successful in kindergarten.

Data is collected three times a year to assess each child's progress. Continuous improvement efforts are made in utilizing the data to set long term program goals.

Long term program goal domains for the upcoming program term include Language, Literacy, and Mathematics.

# **Developmental Growth**

The percentages displayed below provide a snapshot of the amount of students that are Meeting and Exceeding within the developmental domains from the Fall, Winter, and Spring 2019-2020 checkpoints.









## Comprehensive **Health Services**

The YMCA's Head Start program provided support for Head Start families to acquire long term health care services.

The following demonstrates the percentage of children who had access to the services within each area by the end of the 2019-2020 program term.

Children with Health Insurance

96%



Children with a Medical Home

93%



Children with a Dental Home

**72%** 



## **Health Services** Continued...

The YMCA's Head Start program ensures children with IEP are included in all aspects of programming or classroom.

Federal food and nutrition programs such as SNAP and WIC he alleviate food insecurity for families.

Children with an IEP served

8%



Families receiving WIC

42%



Families receiving SNAP

49%



# Family Information

#### **Parent/Guardian Description**

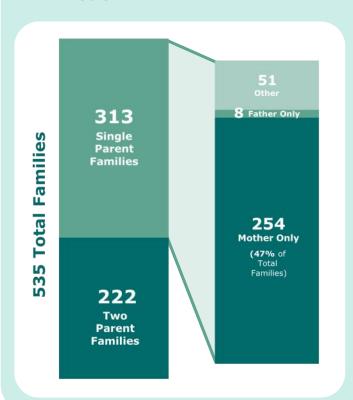
**489** Parent(s) (e.g. biological, adoptive, stepmother)

**9** Grandparents

**8** Relative(s) other than grandparents

**4** Foster Parent(s)

**1** Other



Family Information Continued...

Parent/ Guardian Education Level

84 Less than High School

High School Graduate or GED

AssociateDegree/ Vocational School/ Some College

165

53 Bachelors or Advanced Degree

Parent/
Guardian
Employment,
Schooling,
Job Training

Unemployed and Not in School

156

15 Parent In School

98 One or More Parent/Guardian Job Training

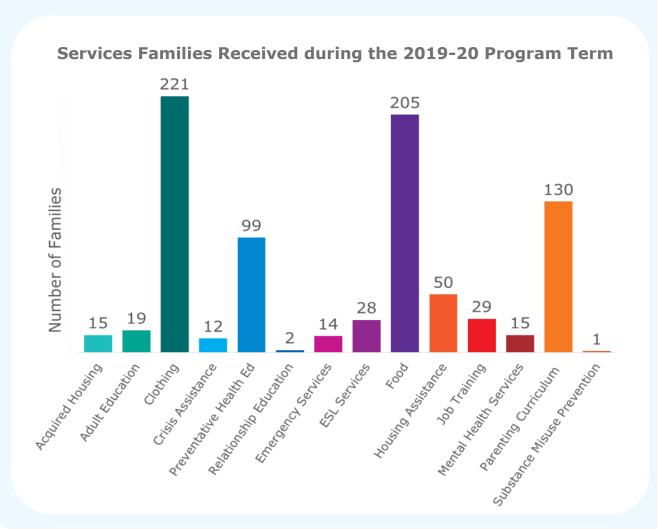
> One or More Parent/Guardian Employed 368



## **Family Services and Engagement**

#### We offer a variety of family opportunities including:

- Parent Meetings
- Family Food Drive
- Family Fun Days
- Volunteer Opportunities



## **Fiscal Update**

From January 2020 to December 2020, we spent \$5,461,942 in Federal Head Start Dollars to support our educational efforts across all of our partnerships and centers. This includes a piece of the last grant cycle and the bulk of the current grant cycle.

Our total budget was \$5,622,172 across all budget categories. Our budget expenditures included personnel, fringe benefits, supplies, travel, equipment, and contract services. Our budget was crafted to support our overall program goals of increasing teaching retention, increasing school readiness, and strengthening community ties.

The results of the most recent review by the financial audit showed no findings or questioned costs.

We employed approximately 120 active positions during the 2019-20 Program Term.



We are committed to ensuring that all of our Head Start staff are up to date on all training relevant to their position.

We assess our training needs annually and plan our professional development opportunities around our program outcomes.

The following are a some examples of what Professional Development was offered during the 2019-2020 Program Term:

- I am Moving, I am Learning
- ASQ 3 & ASQ SE
- DECA
- HATCH
- Conscious Discipline Parenting Curriculum

# **Community Outreach**

The YMCA Head Start has developed strong relationships with several community partners who donate time, school supplies, technological resources and many other education-based opportunities.

Our community partners include:

- PNC Bank
- BalletMet
- Columbus Museum of Art
- Columbus State Community College
- Catholic Social Services (Foster Grandparents)
- Mid-Ohio Food Bank
- Ohio Healthy Programs
- Buckeyes Against Hunger
- City Music
- SPARK/ECRN
- Growing Healthy Kids
- Walmart
- Justice
- WIC
- St. Vincent's
- Huntington Bank
- Nationwide Children's Hospital ECEMH

















"The COVID pandemic has been a challenging time and has deeply impacted our community in many ways. With the

We are extremely proud of the resiliency and the dedication our staff, families and especially our young learners have shown throughout the last year and are thankful that we have been able to provide on-going services throughout this difficult time. "

> Kathleen Welz, M.Ed. YMCA of Central Ohio

#### Contact Us for Enrollment Information

#### YMCA OF CENTRAL OHIO HEAD START

1907 Leonard Avenue Suite 100 Columbus, Ohio 43219

P 614 389 3880 ymcacolumbus.org/headstart